# TD V211-006 (en)

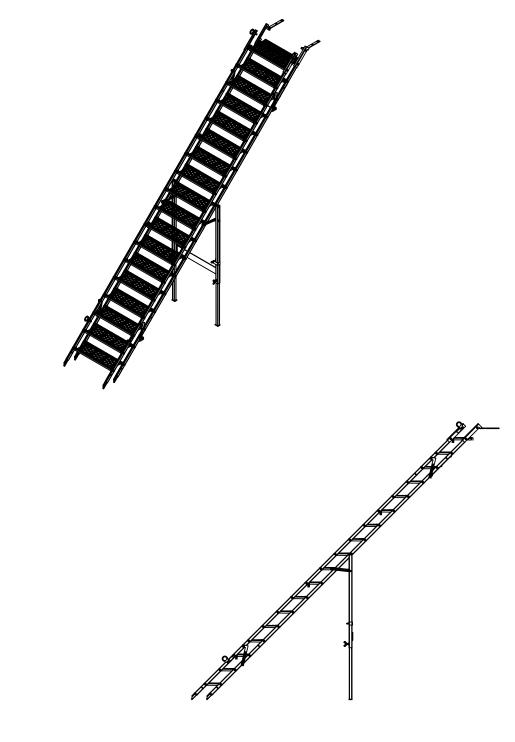


Part No.: V211-006 Name: Steel 18 Step Stairway (700 wide) Weight: 187 kg Standard: EN 12811-1 Material: Galvanised Steel Dimensions: mm



This Technical Document must always be used in conjunction with **vertemax's General Qualifications** -See below

- 1. <u>Always</u> plan your work and installation
- 2. <u>Always</u> select the right equipment
- 3. Always regularly inspect your system



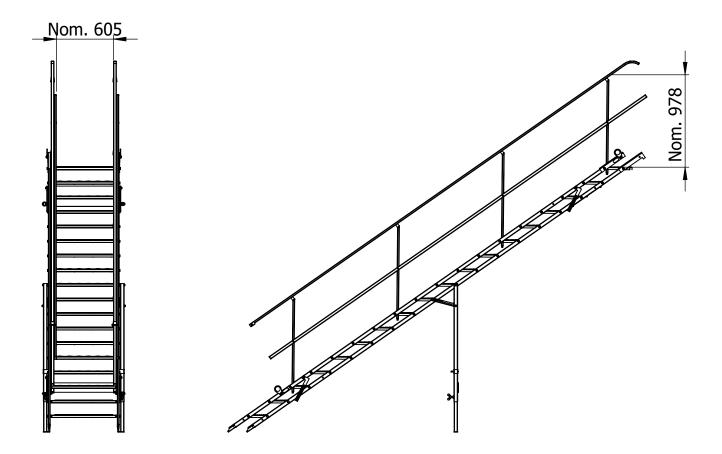
www.vertemax.com

Nom. 870

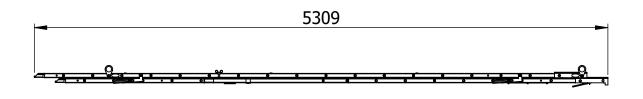
710

# TD V211-006 (en)





### Transport Lengths

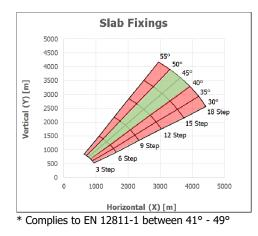


5416

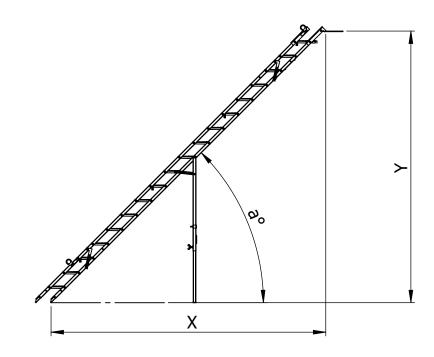


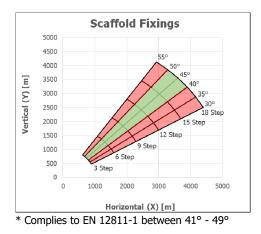
www.vertemax.com



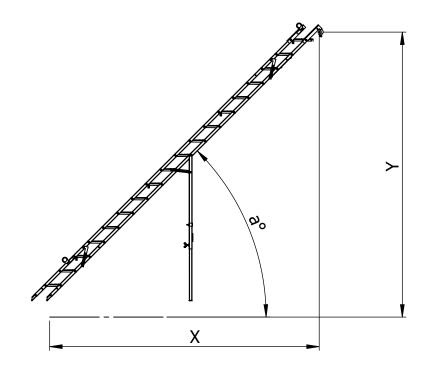


Slab Fixings		
Angle (a°)	Х	Y
30	4426	2563
35	4203	2935
40	3933	3285
41	3858	3352
45	3633	3610
49	3357	3851
50	3305	3908
55	2953	4176

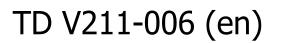




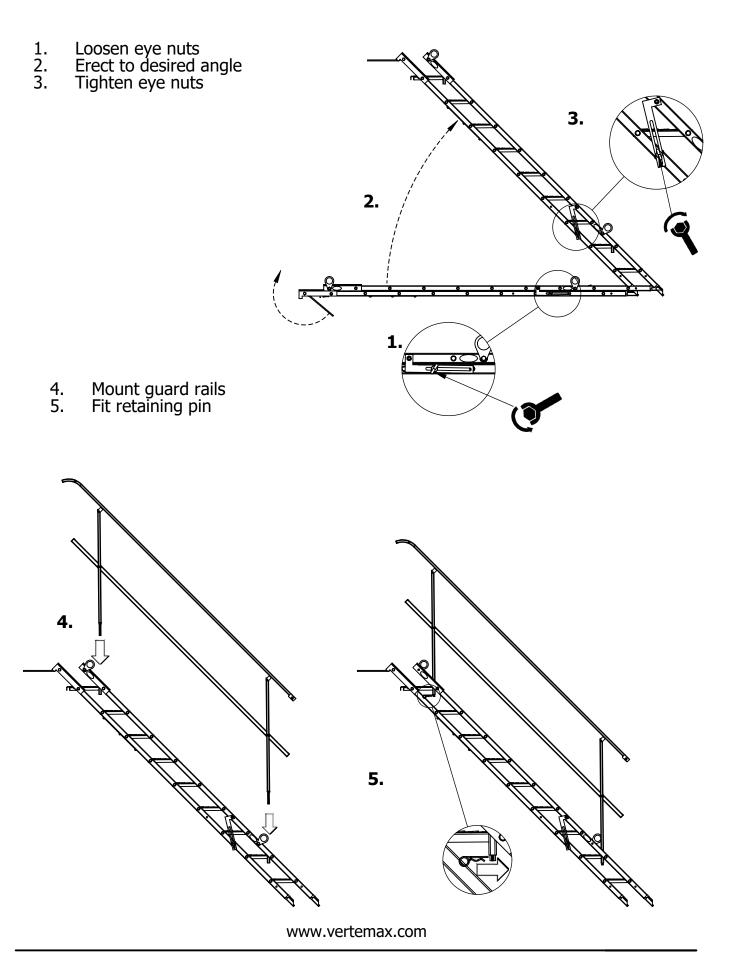
Scaffold Fixings		
Angle (a°)	Х	Y
30	4395	2501
35	4160	2874
40	3894	3226
41	3837	3293
45	3598	3553
49	334 <b>1</b>	3795
50	3274	3853
55	2926	4124

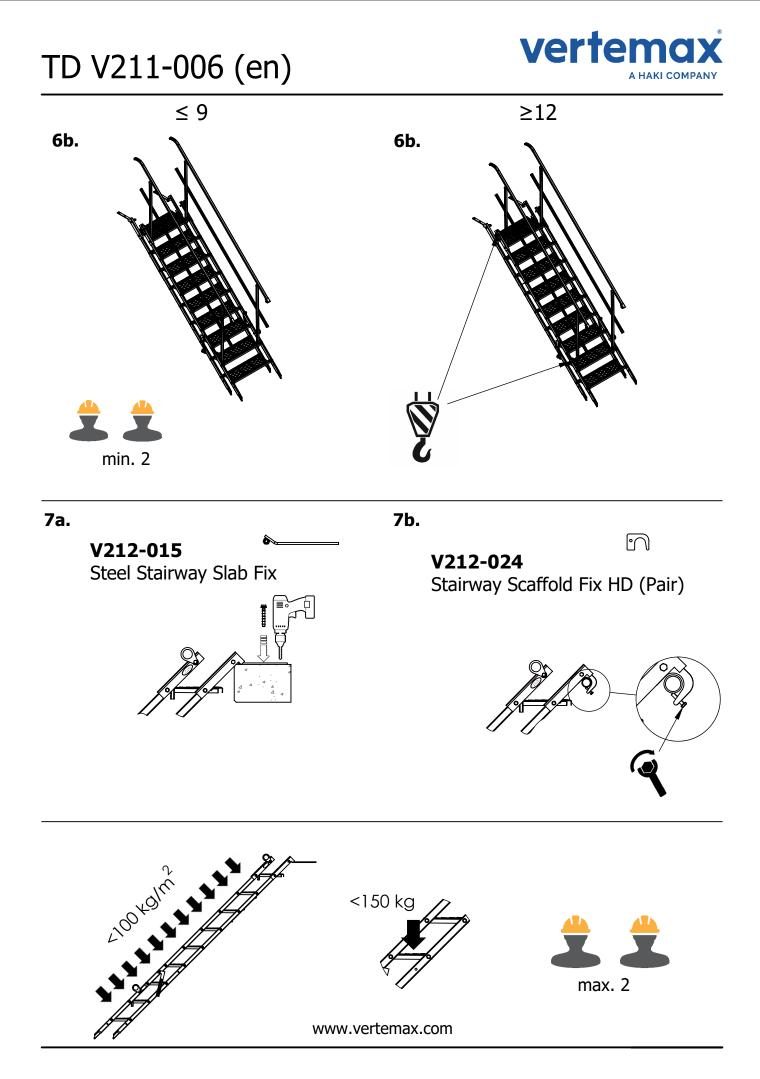


www.vertemax.com



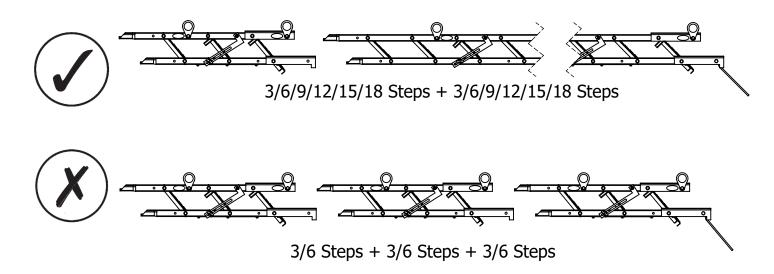


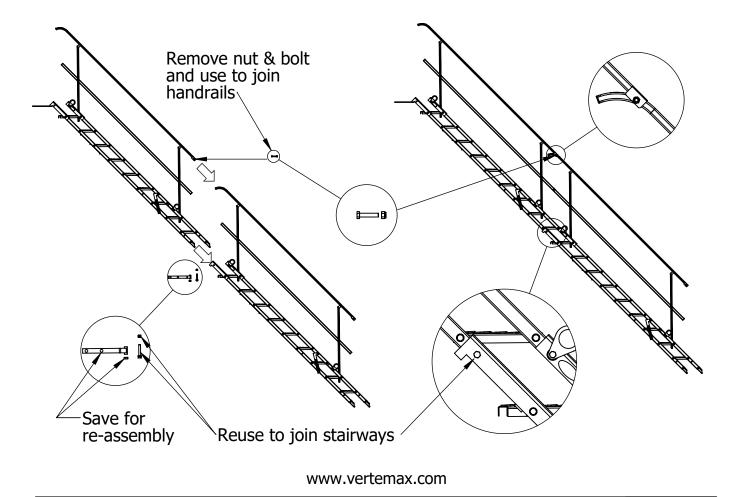






## Joining Stairways - Max. 21 Steps

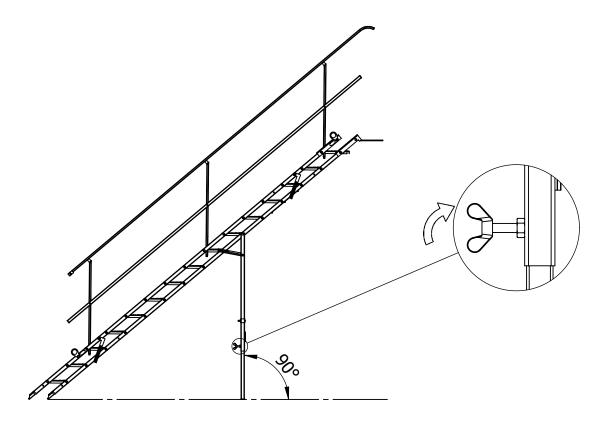




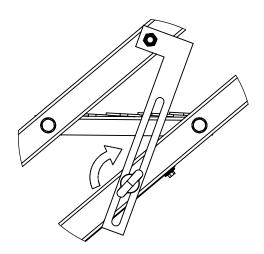
©vertemax

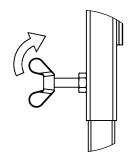


## Stairways support - 18 & 21 steps









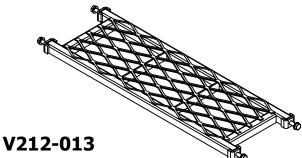
www.vertemax.com



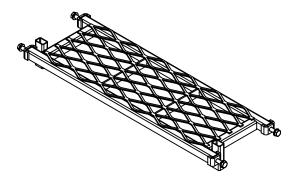
### **Spare parts**



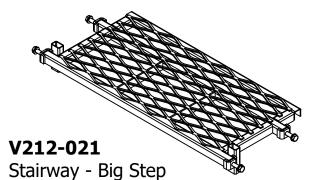
V212-024 Stairway Scaffold Fix HD (Pair)



Stairway - Standard step



**V212-014** Stairway - Standard step handrail





V212-022 Stairway lock Pair



**V214-018** Stairway Lifting Rings Set of 4



For other parts and more information, please contact vertemax.

www.vertemax.com

©vertemax



# **General Qualifications**



### These General Qualifications are applicable to all vertemax products and must always be read in conjunction with each products Technical Documentation (TD).

#### General

- Always check general product condition before use
- If in doubt always ask by contacting a representative of vertemax
- Reject any damaged or rusty components
- vertemax products and systems provide temporary protection during construction activity.
- vertemax products are NOT tested or intended:
  - to withstand impact by any vehicle,
  - to support or provide control of the public,
  - for the containment of bulk materials.

#### **Always Plan your works**

- Take note of location, proximity to permanent and temporary hazard structures.
- Take note of dimensions, layout and access areas.
- Always identify both the fall hazard for the installer and the falling materials hazard for persons and property below.
- These identified hazards should also be considered on dismantling.
- vertemax strongly recommends seeking competent Work at Height advice if in any doubt about the installer's or other's safety.
- Note the component weight as given on the TD sheets and ensure suitable handling equipment is available.
- Ensure local site Risk Assessment / Method Statement detail is observed and followed.

Fixing	selection
--------	-----------

- All fixings should be confirmed as suitable for the chosen application site.
- Material type and thickness, edge proximity, depth of embedment, and proximity to other fixings, all impact the strength of a fixing. Please refer to manufacturer's instructions for fixing guidance and limitation.
- The dimensions for installation and the load capacity should be confirmed by the fixing manufacturer for each application.
- Competent fixings advice should be sought if in any doubt.

#### Fine mesh containment

- Note that the addition of any fine containment mesh (such as on barriers or safety nets) increases the wind load attracted to the supports.
- Technical advice must be sought before any such addition.

#### Weather

- vertemax products and systems can be adversely impacted by significant wind speeds.
  Please note limitations on product TD and take any recommended remedial action. If in doubt, contact a vertemax representative.
- If in doubt, cease work, and use additional protection measures as required.
- All safety systems should be kept clear of ice and snow.

#### Inspection

- All installed systems should be checked at least once every 7 days by a competent person, to ensure its continued integrity and that there are no signs of any potential failing.
- We recommend that these checks are recorded in a site log.
- Please ensure any defective product identified during inspection is replaced immediately.

#### Loading

- Any vertemax products subjected to loading, or used in anger, should be assessed to ensure it continues to provide the necessary protection. If this involves removing from service you must ensure the area is otherwise protected.
- The system should then be fully inspected, any components replaced as necessary, and the installation confirmed as fit for continued use by a competent person.

#### Storage

- vertemax recommends the use of its own storage and transit solutions.
- Take careful note of lifting and loading limits.
- All components should be stored in a manner that limits any detrimental environmental effect

due to weather or corrosive substances.

#### Traceability

• All vertemax products are traceable.

Кеу		
	Symbol	Meaning
1.	8	Tech Data
2.	?	If in doubt, check online @ www.vertemax.com
3.		If in doubt call vertemax Ltd on +44 (0)1227 711072
4	!	Always Check/ Always confirm
5	Â	Fall Hazard
6		Do this
7	X	Don't do this
8		Be Aware
9	<pre>C3</pre>	Recycle damaged materials
10	$\uparrow \stackrel{\leftrightarrow}{\leftarrow} \stackrel{?}{\leftarrow} \rightarrow$	Recommended Distance

11	×.	Secure yourself against falling
12		Protect those below from falling equipment
13		Catch fan – Keep Clean from snow
14		Sheer Load
15		Tensile Load
16	C	Moment Load
17		Max Wind Load
18	+7	Check Weekly
19	$\overline{\Box}$	Insert
20	×	Install
21	? Nm	Torque Spanner and settings

22		Flat Head Screwdriver
22		
23		Cross Head/Phillips Screwdriver
	o l	
24		Tighten
25		Untighten
26		Tighten by hand
27	F Q	Drill and select appropriate anchor
	<b>₽</b> + <b>₽</b> +	
28		Floor/General
29		Concrete slab/floor
30		Timber Beam
31		Alu Beam

Spinney House, Wilcox Close, Aylesham, Kent. CT3 3EP. Telephone: +44 (0) 1227 711072 info@vertemax.co.uk www.vertemax.com Registered in England No. 07254120 • VAT No. GB 992 7373 70